



SPECIFICATION SHEET





FASTFRAME™ 1000x500 - 2 Pack

Product code: FF-100X50

Assembled dimensions: 1000mm x 500mm x 40mm

Graphic code: G-FF-100x50PS/BB



FASTFRAME™ 1000x1000 - 2 Pack

Product code: FF-100X100

Assembled dimensions: 1000mm x 1000mm x 40mm

Graphic code: G-FF-100X100-PS/BB



FASTFRAME™ 1000x2000

Product code: FF-100X200
Assembled dimensions:
1004mm x 2007mm x 400mm
Graphics code: G-FF-100X200-PS/BB

40mm H 2007mm

Product Net Weight: 5.5kg Packaged Gross Weight: 7.9kg Carton Size: 205 x 150 x 1055mm Includes Full Feet (Pair) (FF-FF)

400mm

FASTFRAME™ 1000x2400

Product code: FF-100X240
Assembled dimensions:
1004mm x 2407mm x 400mm
Graphics code: G-FF-100X240-PS/BB



Product Net Weight: 5.9kg Packaged Gross Weight: 9.1kg Carton Size: 205 x 150 x 1380mm Includes Full Feet (Pair) (FF-FF)

FASTFRAME™ 1200x2400

Product code: FF-120X240
Assembled dimensions:
1204mm x 2407mm x 400mm
Graphics code: G-FF-120X240-PS/BB



Carton Size: 205 x 150 x 1255mi Includes Full Feet (Pair) (FF-FF)



Specification Sheet - **Graphics**



FASTFRAME™ utilises Silicon Edge Graphics.

- » Fabric graphics are edged with a silicone strip which slots into the channel of the frame for easy installation
- » More cost-effective than alternative options and can be re-used multiple times
- » The graphics are printed using water based inks which is more eco-friendly
- » Seamless graphics can be applied to the connected frames for large displays
- » Graphics can be reproduced to deliver new messages

Polyester Stretch Graphics (PS)

Stretch textile fabric, 3mm silicone edge.

Black Back Graphics (BB)

Black back textile (black out), 3mm silicone edge.



=	Graphic	Width	Height	Graphic code
500mm (H)	FASTFRAME ⁻ 1000 X 500MM PAIR GRAPHICS	1000mm	500mm	G-FF-100X50-PS/BB
1000mm (H)	FASTFRAME ⁻ 1000 X 1000MM PAIR GRAPHICS	1000mm	1000mm	G-FF-100X100-PS/BB
Г				
Œ	FASTFRAME® 1000 X 2000MM GRAPHIC	1000mm	2000mm	G-FF-100X200-PS/BB
2000mm (H)	FASTFRAME® 2000 X 2000MM GRAPHIC	2000mm	2000mm	G-FF-200X200-PS/BB
2	FASTFRAME ⁻ 3000 X 2000MM GRAPHIC	3000mm	2000mm	G-FF-300X200-PS/BB
Γ				
	FASTFRAME ⁻ 1000 X 2400MM GRAPHIC	1000mm	2400mm	G-FF-100X240-PS/BB
Î	FASTFRAME ⁻ 1200 X 2400MM GRAPHIC	1200mm	2400mm	G-FF-120X240-PS/BB
2400mm (H)	FASTFRAME ⁻ 2000 X 2400MM GRAPHIC	2000mm	2400mm	G-FF-200X240-PS/BB
27	FASTFRAME ⁻ 2400 X 2400MM GRAPHIC	2400mm	2400mm	G-FF-240X240-PS/BB
	FASTFRAME ⁻ 3000 X 2400MM GRAPHIC	3000mm	2400mm	G-FF-300X240-PS/BB
Γ				
	FASTFRAME [®] 2000 X 2500MM GRAPHIC	2000mm	2500mm	G-FF-200X250-PS/BB
Î	FASTFRAME ⁻ 3000 X 2500MM GRAPHIC	3000mm	2500mm	G-FF-300X250-PS/BB
2500mm (H)	FASTFRAME [®] 4000 X 2500MM GRAPHIC	4000mm	2500mm	G-FF-400X250-PS/BB
25	FASTFRAME ⁻ 5000 X 2500MM GRAPHIC	5000mm	2500mm	G-FF-500X250-PS/BB
	FASTFRAME ⁻ 6000 X 2500MM GRAPHIC	6000mm	2500mm	G-FF-600X250-PS/BB
	FASTFRAME COUNTER GRAPHIC	1750mm	1040mm	G-FF-COUNTER-PS/BB
	FASTFRAME ⁻ PER SQUARE METER GRAPHIC	Custom	Custom	G-FF-SQM-PS/BB





45° Connector Kit (FF-45C)



90° Connector Kit (FF-90C)



90° Middle Connector Kit (FF-90MIC)



90° Left Inside Connector Kit (FF-90LIC)



90° Right Inside Connector Kit (FF-90RIC)



Arch Connector Kit (FF-ACC)



Arch Brace Kit (Coming Soon) (FF-ABK)



Cross Connector Kit (FF-CC)



T-Shape Connector Kit (FF-TC)



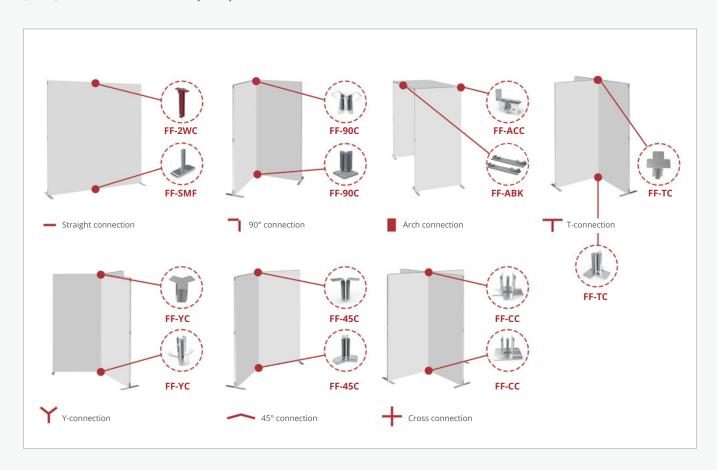
Y Shape Connector Kit (FF-YC)



2-Way Connector (FF-2WC)



4-Way Connector (FF-4WC)



Specification Sheet – Feet and Lighting









Middle Full Foot (FF-MFF)



Half Middle Foot (FF-HFM)



Small Middle Foot (FF-SMF)




Side Half Feet (Pair) (FF-SHF)



LED Exhibition Light (pair) (LED-EXHIB-ARM-BDLK)

Specification Sheet - Counter



FASTFRAME[™] Counter

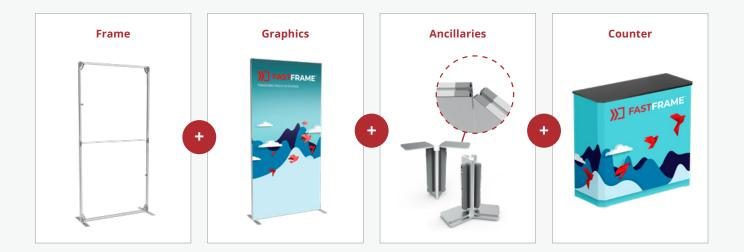
Product code: FF-COUNTER-BLK
Graphics code: G-FF-COUNTER-PS/BB

Weight	16.03kg 1020mm x 1020mm x 410mm			
Assembled size				
Wheeled bag	1160mm x 175mm x 460mm			

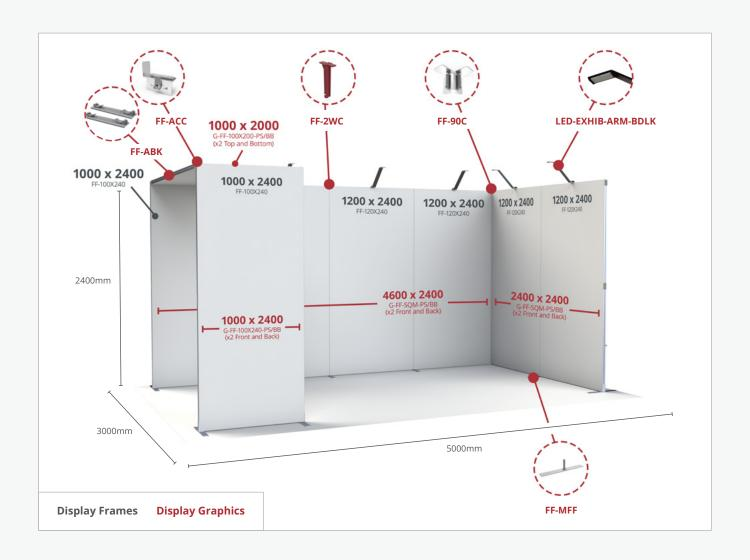
Internal Bag	1090mm x 170mm x 460mm
Load bearing	60kg
Shelf bearing	10kg




Constructing your ideal display stand has never been easier with **FASTFRAME**. Simply review the space you are looking to dress, and select your frames, graphics and ancillaries required to create an eye-catching display backwall or exhibition stand in minutes. Add a counter to your meet and greet area for that friendly front of house experience.



Specification Sheet - 15m² Exhibition Stand







	Product	Width	Height	Depth	Product code	Quantity
	FASTFRAME [®] 1000 X 2000MM	1004mm	2007mm	400mm	FF-100X200	1
	FASTFRAME ⁻ 1000 X 2400MM	1004mm	2407mm	400mm	FF-100X240	3
	FASTFRAME [®] 1200 X 2400MM	1204mm	2407mm	400mm	FF-120X240	5
	FASTFRAME ⁻ COUNTER	1020mm	1020mm	410mm	FF-COUNTER-BLK	1
	FASTFRAME ⁻ 1000 X 2000MM GRAPHIC	1000mm	2000mm		G-FF-100X200-PS/BB	2
	FASTFRAME ⁻ 1000 X 2400MM GRAPHIC	1000mm	2400mm		G-FF-100X240-PS/BB	4
	FASTFRAME [®] 2400 X 2400MM GRAPHIC	2400mm	2400mm		G-FF-240X240-PS/BB	2
	FASTFRAME ⁻ 4600 X 2400MM GRAPHIC	4600mm	2400mm		G-FF-SQM-PS/BB	2
	FASTFRAME ⁻ COUNTER GRAPHIC	1750mm	1040mm		G-FF-COUNTER-PS/BB	1
	FASTFRAME ⁻ 90 DEGREE CONNECTOR KIT	81.5mm	60.7mm	81.5mm	FF-90C	2
	FASTFRAME* TWO-WAY CONNECTOR	41mm	82mm	21mm	FF-2WC	4
	FASTFRAME" ARCH KIT	90mm	105mm	60mm	FF-ACC	1
	FASTFRAME" ARCH BRACE KIT	171mm	42mm	7mm	FF-ABK	1
	FASTFRAME ⁻ LED EXHIBITION LIGHTS (5)	50mm	455mm	55mm	LED-EXHIB-ARM-BDLK	3
	FASTFRAME MIDDLE FULL FOOT (4)	50mm	89mm	400mm	FF-MFF	4

ames

Granhice

Connectors, Lighting and Feet



Display Backwall 3M(W) x 2M(H)



Exhibition Shell Scheme 3M(W) x 2M(H) x 2.5M(D)



Exhibition Stand 5M(W) x 2.4M(H) x 2M(D)

